








02 | KON-TIKI





KON-TIKI

Kon-Tiki is our 'top-of-the-range' motorhome series offering the ultimate luxury travelling experience to families looking for the freedom of the road and carefree holidays.

CONTENTS

PG04 HOME FROM HOME PG06 PRACTICALITY PG08 STYLE AND COMFORT PG10 KON-TIKI LOOKS PG12 FABRIC OPTIONS PG14 SMART CONSTRUCTION



HOME FROM HOME 0Æ







CLICK HERE FOR A FULL FEATURE LIST

www.swiftgroup.co.uk/kon-tiki










CLICK HERE FOR A FULL FEATURE LIST

www.swiftgroup.co.uk/kon-tiki

08 | STYLE & COMFORT







CLICK HERE FOR A FULL FEATURE LIST

www.swiftgroup.co.uk/kon-tiki





KON-TIKI STYLE AND SUBSTANCE

- **01.** Rise and fall rear island bed to provide greater storage when travelling (794 & 894)
- **02.** Midi-Heki rooflight with flynet and adjustable blinds in bedrooms
- **03.** Gloss white vanity bowl and marble effect worktop with **NEW** back-lit vanity mirror and **NEW** improved chrome effect mixer tap

- **04.** Pressurised fresh water system with self-priming pump and accumulator
- **05.** Thetford C260 swivel cassette toilet with electric flush and 18 litre wheeled tank
- **06.** Height adjustable electric drop-down bed over front lounge (774 & 874)

09

KON-TIKI LOOKS 10



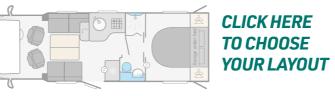




CLICK HERE FOR A FULL FEATURE LIST

www.swiftgroup.co.uk/kon-tiki





swiftgroup.co.uk/kon-tiki/technical




- 01. Euro 6D Final 140bhp, 2.2 litre engine with 6-speed manual gearbox (180 bhp on Tag axles)
- **02.** Streamlined aerodynamic profile with enhanced exterior graphics scheme plus 100W solar panel (two on 874, 884 & 894)
- **03.** Wide habitation door (600mm) with window, flyscreen, bin, umbrella stand and central locking
- **04.** Twin reversing cameras with 7" LCD screen rear view mirror
- **05.** Bike rack fixing rails fitted to rear, so you're ready for an adventure (except 774 & 874)

- 06. Ample LED exterior lighting, including high-level brake light, for better visibility
- **07.** Underfloor mounted 90 litre fresh water and 68 litre waste water tanks with level sensors
- 08. Fiat chassis cab in black metallic, with body coloured bumper and black grille trim
- **09.** Plenty of storage the rear garage is equipped with services including: lighting, heating and sockets

51 FI

FABRIC SCHEME 12



KON-TIKI FABRIC SCHEME

Within the Kon-Tiki range, the Ultraleather[®] Brisa soft furnishing scheme comes as standard.



SEATING



CUSHION




CURTAINS / WALLBOARDS HEADBOARD







SMART CONSTRUCTION <u> 14</u>







STRONG

based product that is totally impervious to water and has been proven through use.

SMART is the basis of our intelligent construction system, used across our entire motorhome range. Strong, Modern, Aerodynamic, Resilient and Tested, you can be assured your Swift caravan is a high quality engineered product.

The Strong timberless The SMART construction body frame uses 'PURe', a system uses Modern tough, hard polyurethane materials and has been developed to ensure the exterior profiles maintain the Modern desirable looks our motorhomes are renowned for.

MODERN



We continue to lead the way in Aerodynamics using Computational Fluid Dynamics to help shape the bodyshell for better fuel consumption.



AERODYNAMIC



RESILIENT

All fixings are made into the 'PURe' material to a pre-defined depth. 'PURe' is totally impervious to water and has no veins. This means there is no passage for water from the outer skin, making the motorhome highly Resilient to moisture.

Extensive safety and durability Testing at the Millbrook track, and cold chamber Testing down to minus 15°C and beyond, puts prototypes through conditions most products will never have to experience in a lifetime; all part of the Swift ethos to deliver the best products.

TESTED

HAIL RESISTANT **GRP ROOF**

Woven GRP outer surface provides greater durability from the elements.

GRP SIDEWALLS

Balanced panel side walls with GRP outer and inner skins. GRP is more impact resistant than aluminium and can be easily repaired, ensuring long lasting good looks and helping protect your investment for the future.

FLOOR CONSTRUCTION

'Sandwich' floor construction with ply upper, high rigidity Styrofoam core and GRP outer skin to provide greater durability from the elements.







KON-TIKI



VIEW & DOWNLOAD YOUR COMPLETE RANGE OF SWIFT BROCHURES HERE:

swiftgroup.co.uk/buy/brochures/



FIND YOUR NEAREST DEALER HERE:

swiftgroup.co.uk/find-a-dealer/

DISCLAIMER

This brochure does not constitute an offer by Swift Group Limited (Swift). Swift reserves the right to alter specifications and prices at any time as materials and conditions demand. Distributors and dealers sell Swift products on their own account and not as agents of Swift. Accordingly, they have no authority to bind Swift or to make any representation or undertaking whatsoever on behalf of Swift. All props are for photographic purposes only and are not included in the specification. Models shown may be fitted with optional extras. Issued September 2022.



CARAVANS • MOTORHOMES • HOLIDAY HOMES - MADE IN BRITAIN BY SWIFT